Folding a sparkling chain of lights with stars

Instructions No. 3168


Difficulty: Challenging

Working time: 6 Hours


Do you want to brighten up your home with a magical, homemade decoration? Our step-by-step guide shows you how to make a **twinkling string of star lights**. This DIY decoration is perfect for festive occasions or simply to give your room a warm and inviting atmosphere. You can also give free rein to your creativity and be proud of your own handcrafted masterpiece.
















the diagonal fold. You nerge from the fold

star, a 2D star has no

t everyone's attention



Transparent paper-folding paper, White

4,89 € (1 m2 = 2,49 €) Item details

Quantity:

1

Add to shopping cart



New instructions

Straight to your inbox every week

Register now

Article information:

Article number	Article name	Qty
24033	Transparent paper-folding paperWhite	1
16569	Transparent paper-folding paperYellow	1
24036	Transparent paper-folding paperLight blue	1
689786	VBS Micro LED chain of lights, with timer, 10 LEDs	1
18155	VBS Craft glue No. 18228 ml	1
51163	Hot glue gun, 15-80 Watt	1