Flower pots with neon accents


Instructions No. 2529


Difficulty: Beginner

Working time: 2 Hours 30 Minutes


Use edding Permanent Sprays to create stylish flower pots with bright neon accents. Turn a simple flower pot into a trendy decorative object for your home.

Neon is a colour concept that never gets boring. The popular edding permanent sprays in trendy neon colours are ideal for radiant DIY projects and lively decorating ideas.















edding 5200 "Permanentspray", silkmatt, Neon-Pink

10,79 € (11 = 53,95 €) RRP 11,55 € Item details Quantity:

1

Add to shopping cart

Article information:

Article number	Article name	Qty
755276-25	edding 5200 "Permanentspray", silkmattLight Grey	1
17812	edding 5200 "Permanentspray", silkmattNeon-Pink	1
14948	edding 5300 Acrylic "Acrylic marker - fine"Black	1
14952	edding 5300 Acrylic "Acrylic marker - fine"Traffic white	1
571647-07	Terracotta potsInside-Ø 7 cm, 10 pcs.	1
571647-09	Terracotta potsInside-Ø 9 cm, 10 pcs.	1
852357	Graphite Pencils, set of 4	1
133319	Scalpel, approx. 15 cm	1
70522	Crepe-Adhesive tape, 50 m	1