DIY wall tapestry

Instructions No. 3380

Difficulty: Beginner


Working time: 3 Hours

Have you ever thought about enhancing your living space with a personal wall tapestry in the trendy boho style? With a weaving loom, you can easily and creatively realize your own designs. The great advantage is that you are completely free in designing patterns and color combinations. Dive into the world of weaving and create a unique piece of art for your home. Our step-by-step guide shows you how to weave your own wall tapestry with fun and ease!




1. Prepare the Weaving Piece

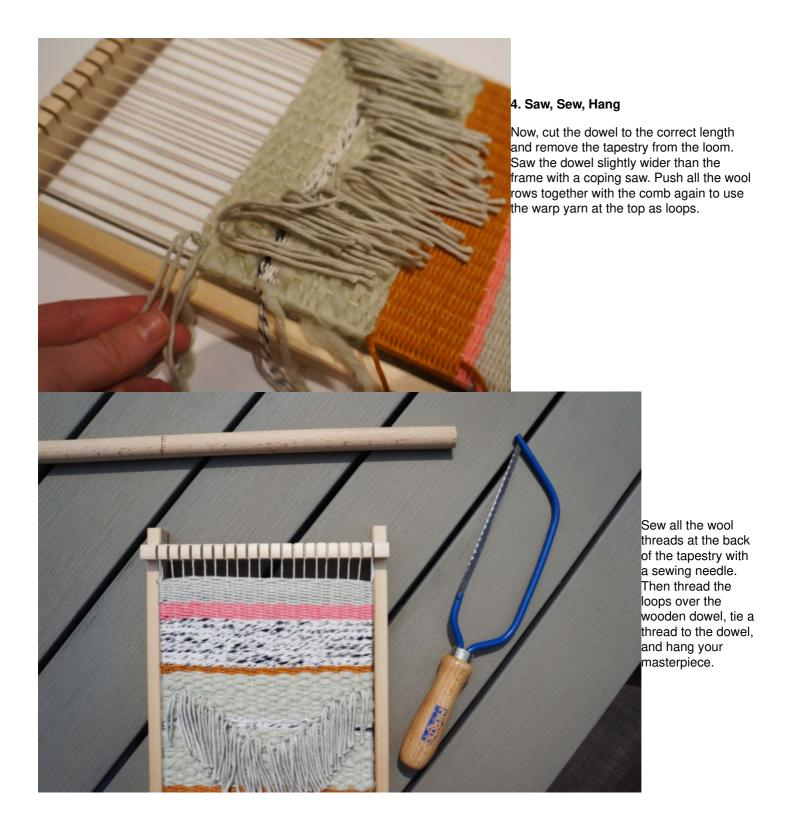
Start by placing the two metal rods into the loom to determine the desired width of your weaving piece. The rods ensure that the weaving piece maintains even edges and does not shrink. Then, attach the warp yarn at the left bottom of the frame by tying it securely. Stretch the yarn in rows along the grooves of the frame, until you reach the right bottom corner, and tie it there as well.



2. Weave Row by Row


To start, cut a longer thread from a ball of wool and wrap it around the shuttle, a small wooden stick that serves as a weaving aid. Tie the thread to the first row of the warp yarn and weave with the shuttle alternately under and over the threads. At the end of each row, wrap the wool around the outer metal rod. Weave in the opposite direction in the next row. Use a comb to press the wool tightly for an even pattern.





Ready to enrich your home with unique artwork? Visit our online shop and get all the materials you need for your unique weaving project!





School weaving frame

7,29 €

Item details

Quantity:

1

Add to shopping cart

Article information:

Article number	Article name	Qty
27169	School weaving frame	1
361965	Warp yarn "Natural white", 200 m	1
698238	Beech round barØ 18 mm	1
388559-48	Schachenmayr "Catania Grande"Linen	1
25656	Schachenmayr "Your Cotton"Chestnut	1

Article number	Article name	Qty
18598	Schachenmayr "Catania Grande"Camellia	1
21904	VBS Scissors "Soft-Grip", set of 2	1
232395	Sewing needles extra long, set of 6	1
130271	Professional fretsaw	1